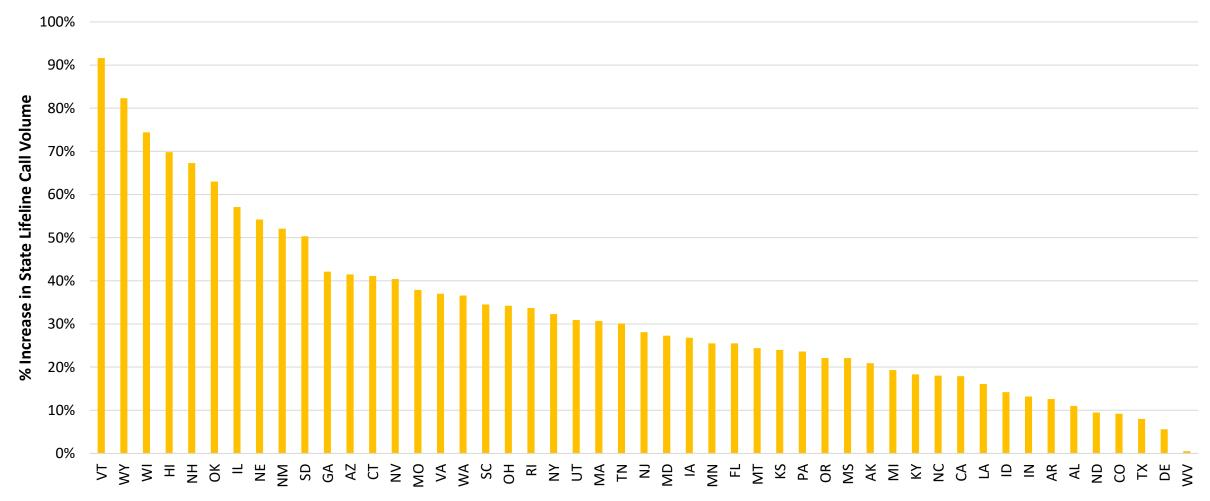
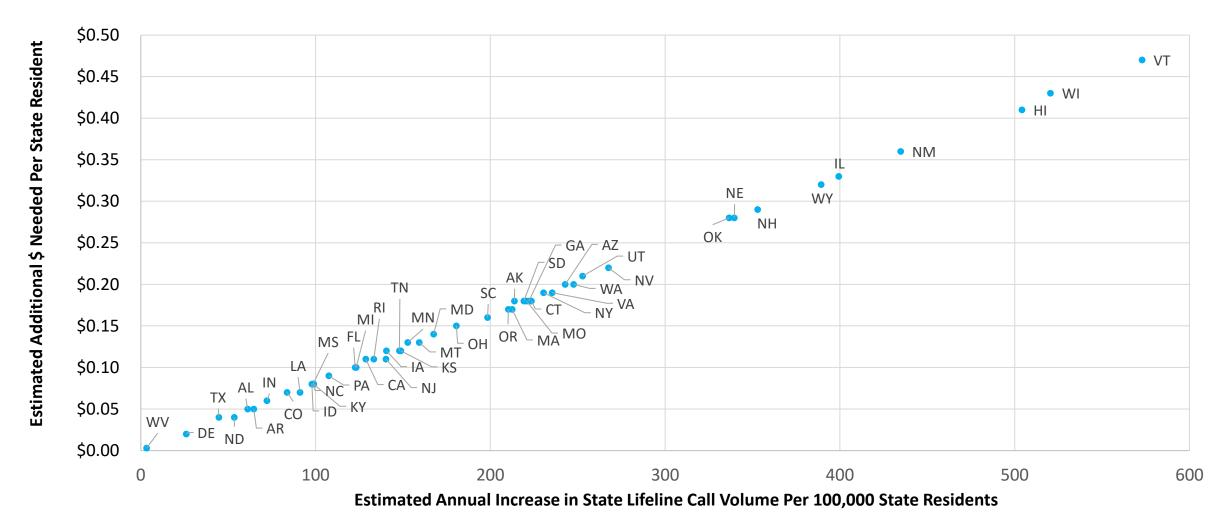


State Variation in % Increase In Lifeline Call Volume Between August-November 2021 (pre-988 implementation) and August-November 2022 (post-988 implementation)



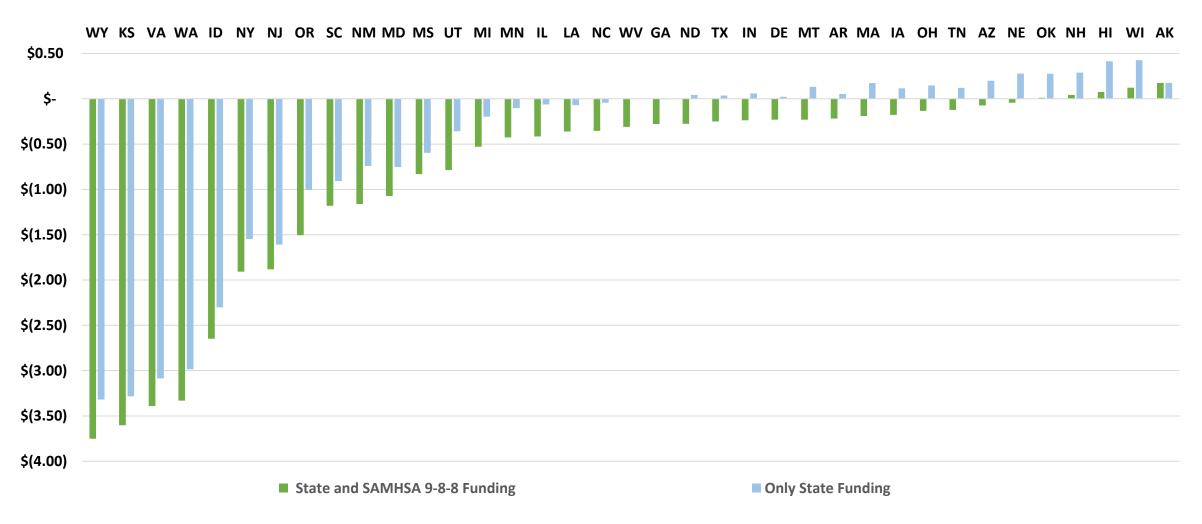
Purtle, J., Ortego, J.C., Bandara, S., Goldstein, A., Pantalone, J., Goldman, M. Implementation of the 988 Suicide & Crisis Lifeline: Estimating State-Level Increases in Call Demand Costs and Financing. *Journal of Mental Health Policy and Economics*. 2023, 26, 85-95.

Estimated Additional \$ Needed Per State Resident Annually to Meet Estimated Annual State Increase In Lifeline Call Volume (cost per call estimate= \$82, SAMHSA)



Purtle, J., Ortego, J.C., Bandara, S., Goldstein, A., Pantalone, J., Goldman, M. Implementation of the 988 Suicide & Crisis Lifeline: Estimating State-Level Increases in Call Demand Costs and Financing. *Journal of Mental Health Policy and Economics*. 2023, 26, 85-95.

Difference between Estimated Additional \$ Needed Per State Resident Annually to Meet Estimated Annual State Increase In Lifeline Call Volume and \$ Earmarked for Lifeline Centers in Response to 988



Purtle, J., Ortego, J.C., Bandara, S., Goldstein, A., Pantalone, J., Goldman, M. Implementation of the 988 Suicide & Crisis Lifeline: Estimating State-Level Increases in Call Demand Costs and Financing. *Journal of Mental Health Policy and Economics*. 2023, 26, 85-95.